## Golfing in The Villages

The Villages





The Villages, Florida's Friendliest Hometown, is dedicated to creating world-class golf courses with a professional golf team that's hometown friendly.

Our entire team is committed to providing the friendliest golf and country club experience in the world.

Whether you are a seasoned golfer or are just taking up the game, The Villages offers it all — from Championship Courses designed by some of the top names in the world of golf; to challenging executive courses; to personal golf lessons and coaching to get you playing your very best.

World-class golf is just one of the many unique lifestyle opportunities that makes The Villages a great place for you to call home.

#### **Golf and Tennis Administration**

352-750-4558 1024 Canal Street, The Villages, FL 32162

Your Villages ID is your passport to participation in The Villages.



## **Table of Contents**

Golfing in The Villages	4-7
Pace of Play	8
Course Etiquette	9
Play Ready Golf	10
How to Dress	11
Tee Selection	12
Care of the Course	13-14
Golf Car Use	15-16
Golf Car/Club Rental	17
Safety on the Course	18
Weather Delays	19
Course Access	20
Guest Play	21
Practice Facilities	22-23
Country Clubs	24-28
Academy	30
Instruction Programs	31
Academy Locations	32
Tee Time System Terminology	33-34
Tee Time System Instructions/Directions	35-41
Telephone Numbers	12-17



# Golfing in The Villages

The Villages offers something for every golfer, with beautiful greens and fairways on over 50 picturesque courses, state-of-the-art instructional academies, specialty courses and inviting country club facilities and golf shops.

Residents golf for free on any of the Executive Courses and enjoy free membership to all Country Club facilities with affordable green fees on Championship Golf Courses.

#### **GOOD GOLF CREED**

Practicing Good Golf in Florida's Friendliest Hometown means:

- 1. Consideration for others on and off the course
- 2. Care for the golf course
- 3. Safety on the course
- 4. Respect for the game of golf

And remember... It's just a game!

#### GOOD GOLF SCHOOL

Attend the free Tee Time Reservation and Good Golf School program to learn how to make the most of your golf experience at The Villages, including how to use the tee time reservation system and how to apply the principles of Good Golf. Register online at GolfTheVillages.com/GoodGolfSchool or call the Tee Time Membership office at (352) 750-4558.



## Scheduling a Round of Golf

#### AUTOMATED TEE TIME SYSTEM

Tee times for Championship, Executive and Pitch & Putt Courses are scheduled through an automated tee time system prior to the date of play.

Golfers can make a request for a tee time 4-7 days in advance of the date of play.

## WAYS TO ACCESS THE AUTOMATED TEE TIME SYSTEM

- Online at TheVillages.net
- By phone at (352) 753-GOLF (4653)

The Automated Tee Time System processes and assigns tee times between 12-1AM, and is unavailable at this time.

#### RESERVING OPEN TEE TIMES

Golfers can go through the tee time system 1-3 days prior to day of play to reserve open spots not assigned during the request period. Golfers can call the Golf Shop or Starter Building at the Championship, Executive and Pitch & Putt Courses on the day of play to reserve open tee times not assigned by the system.



## **Distribution of Tee Times**

Tee times are assigned between 12-1AM, 3 days prior to the date of play, and are distributed based on points. Golfers with lower average points will be assigned tee times first.

- PLACEMENT POINTS: Points based on resident and golfer status (i.e.: Championship Golf Enhancement member, The Villages resident, guest of a resident, etc.). For a group of golfers, the group's total is averaged.
- RESERVATION POINTS: Points based on the number of reservations a resident has received over the last seven days. Guests are assigned the reservation history of their resident host.

For detailed information on tee time assignment and points, attend Good Golf School. Register online at GolfTheVillages.com/GoodGolfSchool or call the Tee Time Membership office at (352) 750-4558.



## **Checking in For Golf Tee Times**

Please arrive at the course 20 minutes prior to your scheduled tee time.

- Residents must present their Resident ID card at check-in for Executive and Championship Courses.
- At the Championship Courses check-in and pay any fees at the Golf Shop before proceeding to the Starter Building.
- At the Executive Courses check-in and pay any fees at the Starter Building.
- At Pitch & Putt Courses check-in and pay any fees at the Starter Building.
- All play must start on the first hole, unless otherwise instructed by the Starter or one of the Course Ambassadors.
- Please remain behind the designated point on the first tee of each course to allow the group ahead to complete the hole and clear the green.
- Be sure to tell your guests to always carry their valid guest and photo ID showing their home address even when accompanied by a resident.

Please see page 21 for more golf guest information.



## **Pace of Play**

Pace of play is one of the key factors to enjoyment of the game by all golfers. Golf courses in The Villages have been rated by the USGA's pace rating system which determines, according to length and difficulty of each hole, the acceptable time that should be allowed to play a round. This is referred to as the "pace of play" or the "time par" for each course.

Our ambassadors are on the course to help assist all golfers with maintaining an acceptable pace according to the guidelines below, ensuring all golfers have an enjoyable experience. Golfers become "out of position" on the course when they have a hole open AND are behind the time par for their position on the course.

#### CHAMPIONSHIP COURSES

The pace of play "time par" for the Championship Courses ranges from 4 hours and 5 minutes to 4 hours and 26 minutes.

#### **EXECUTIVE COURSES**

The pace of play "time par" ranges from 75 minutes to 105 minutes according to the length and difficulty of each course.

The pace of play "time par" is listed on each scorecard.

One of the most important factors in maintaining pace is playing the tees that are best matched with your playing ability. Not only will this help you and your group maintain pace, but you will receive far greater enjoyment from the game.

#### PITCH & PUTT COURSES

The pace of play "time par" ranges from 90 minutes to 125 minutes according to the length and difficulty of each course.

## **Course Etiquette**

- Avoid distracting the other players. No one should move, talk, stand close to, or directly behind the ball or the hole when a player is addressing the ball or making a stroke.
- Do not step in the putting line of another player when on the green to prevent indentation in the line of the intended putt.
- Place the flagstick down carefully so no damage is made to the putting green.
  - Remove the flagstick slowly prior to retrieving the ball, not quickly in an effort to remove the ball, and before utilizing any ball removal devices (e.g. suction cup). If you are attempting to remove the ball by hand with the flagstick still in place, please do so with caution as to not damage the edges of the cup.
- Players play without delay in the interest of all golfers on the course. When the play of a hole has been completed, players should immediately leave the putting green.

Please *NEVER* play or retrieve a ball from the yard of a resident. Report any damage of private property to the homeowner.

- Playing is strictly prohibited beyond the property line of our resident homes, even if not designated by white out-of-bounds stakes.
- Please limit practice to designated areas. Visit one
  of the practice greens or golf ranges in The Villages
  to work on your game.
- Please avoid playing more than one ball on any hole.
- Please use receptacles provided for trash and do not discard cigarette butts on the course.

Leave the Course better than you found it!

## **Play Ready Golf**

According to the USGA Rules of Golf, the player who has the "honor" should be allowed to play before his or her opponent or others in the group.

Ready golf is a method of play suggested, unless in competition, for speeding up play on a course.

The following suggestions will help you maintain your position on the golf course:

- Be ready to play when it is your turn.
- For everyone's safety on the course make sure there are no people directly in front of you.
- Park golf cars behind the green on the path in the forward direction of the next tee.
- Leave the green immediately upon finishing to allow the players behind to play. This includes the last hole where the tendency is to stop, total scores and exchange phone numbers.
- Play at the tee markers where you can carry the full distance required to reasonably reach the green in regulation on the majority of holes.
- Take extra clubs to your shots.
- *Drop-off* the player farthest from the hole prior to reaching the green.
- Playing any hole after 3 over par, please pick up the ball and proceed to the next hole.

Education on the proper protocol of golf is the most important responsibility of a golfer.

### **How to Dress**

The following dress code is for all Championship, Executive, and Pitch & Putt Golf Courses, and The Villages Golf Academy, driving ranges, warm-up nets and putting greens.

- Shoes must be worn at all times when on the golf courses. Tennis or golf shoes with soft spikes, or shoes with no more than a 1-inch heel, are mandatory.
- Shorts or skirts must cover the majority of the thigh and may not be cut-off or have holes.
- · Denim pants are allowed.
- No t-shirts, overalls, tennis skirts, cut-offs, biking shorts, bathing suits or athletic exercise apparel.

#### DRESS CODE FOR WOMEN

 Fashion golf tops may be without a collar but should not expose the stomach and must have straps at least 2-inches wide.

#### DRESS CODE FOR MEN

- Shirts shall have a collar and sleeves.
- Turtlenecks, mock turtlenecks and blade collars are acceptable (minimum 11/4" collars).



### **Tee Selection**

Possibly the most important factor in enjoyment of the game is selecting a tee position suitable for one's skill level. This helps par to be more attainable and assists a new or high-handicap golfer in maintaining their position on the course without undue pressure. This helps a golfer relax, produce better golf shots, and contributes to an overall positive experience for everyone on the course.

Executive Courses offer three tee placements, and Championship Courses offer up to six selections. For new golfers, we recommend starting at the most forward tee. As you improve in the game it is fun to increase your challenge by moving to the middle or back tee placement, and working your way up to a round on one of the championship courses.

The Executive Courses have been rated for difficulty on a scale of 1-4, with 1 being the friendliest and 4 being the most challenging.

CHAMPIONSHIP COURSE  Tee Selection Guidelines		
Driver Distance	Recommended 18-Hole Yardages	
275	6,700-6,900	
250	6,200-6,400	
225	5,800-6,000	
200	5,200-5,400	
175	4,400-4,600	
150	3,500-3,700	
125	2,800-3,000	
100	2,100-2,300	

This chart is to be used as a guideline to help golfers potentially align their average driving distance with a course length that is best suited to their abilities.

EXECUTIVE COURSE Tee Selection Recommendations		
Teeing off on a 100 yard Par 3, what club would you use?		
9 Iron-Wedges	Black Tees	
5, 6, 7, or 8 Iron	Gold Tees	
Wood, Hybrid, or 3-4 Iron	Green Tees	

### Care of the Course

Golfers play a large part in determining the condition of the golf course. Proper use of golf cars in addition to good course etiquette make a big difference. Please help us keep your courses in the best shape possible by practicing Good Golf and adhering to the following suggestions:

#### **GOLF CAR PARKING**

It is important to keep all four tires on the path, especially around the tees and greens. If a golf car is parked by a tee box with two tires on the path and two on the grass, it can contribute to worn spots and ruts.

#### **BUNKER CARE**

Before leaving a bunker, a player should carefully fill up and smooth over all holes and footprints they have made.

- Enter the bunker at the lowest point closest to the ball to avoid unnecessary damage to the lip.
- On all courses at The Villages, we request that rakes be replaced INSIDE the bunker at 90 degrees to the edge of the bunker.

#### **DIVOT REPAIR**

Sand should be used to replace divots taken during a swing.

- Complimentary sand is available at all championship and executive courses. Each golf car should have a sand bottle or container for filling divots. Depending on the course, sand will be available at the first tee or starter building.
- Damage through practice swings. Players should never damage the turf during practice swings. All damage to the course during a shot should be repaired to aid speedy recovery. To maximize the use of the grass on the driving range tee, please place your ball at the grassy back edge of your previous divot, removing just a small portion of grass with each swing.
- To best repair divot, do not replace the divot, but fill with a level bed of sand.

#### **BALL MARKS**

When a golf ball impacts the greens surface, in most cases, it leaves an indentation in the green referred to as a "ball mark." If this ball mark is not repaired it will take up to three weeks to heal, while a properly repaired ball mark will heal in 3-4 days. While it's understandable that on some occasions you may not be able to find your exact ball mark, what we suggest is that you always try and find yours and one other. Everyone will benefit from smoother putting surfaces!

For a ball mark to heal in a timely manner it is extremely important that it is repaired properly according to the diagram below.

#### REPAIRING BALL MARKS PROPERLY



#### **CORRECT WAY**

- 1. Discard loose piece of turf.
- 2. Insert repair tool outside back of ball mark.
- 3. Pull turf toward the center of the hole.
- 4. Gently tap repaired area with your putter.
- 5. This action stretches undamaged turf over ball mark providing instant recovery.



#### WRONG WAY

- Do not replace loose piece of turf. It will die and delay healing process.
- Do not pry up center of depression with repair tool as it exposes soil and will delay recovery.
- 3. Do not insert repair tool and twist it. This only breaks more turf loose.



Each golf ball shown here represents a ball mark that was left un-repaired! Please care for your courses by repairing your ball marks.

### Golf Car Use

The Villages has established the following guidelines and suggestions that, if followed, will minimize the stress and damage caused to the golf courses:

- Golf cars must remain on the golf car paths on the executive courses with the exception of the par 4 holes. (Silver Lake is the only exception, where golf car traffic is allowed on the fairways of all holes.)
- Golf cars must remain on the paths on all par 3's on the Championship Courses.
- We encourage the use of the 90 degree rule on all par 4's and par 5's (see next page for explanation).
- The Championship Courses have small posts, (white with green tops), named "Deacon Beacons," designating where golf car traffic is restricted between the beacons and the greens. Golf cars must return to the path at or before the beacons.
- A maximum of two bags and riders are allowed per golf car, regardless of the number of seats available. The only exception to this guideline is on the executive courses if the golf car remains on the golf car path at all times.
- Unless special circumstances prevail, starters are not authorized to allow more than two golf cars per group.
- To operate a Country-Club-owned and rented golf car, the operator must be at least 18 years of age and have a valid driver's license.
- From time to time, due to wet, extremely dry, and/ or other agronomic conditions, we may require golf cars to remain on paths on all or certain holes.
- As we all know, golf cars have evolved not only as vehicles to use on the golf course, but as modes of transportation around our hometown. In many cases these vehicles are referred to as Low Speed Vehicles (LSV's). To be used on The Villages fairways golf cars must be under 1500 lbs curb weight, and be able to switch to turf speed while on the course.
- The tires on a golf car play a significant role in how much damage and stress the use of the golf cars put onto the golf course. Since many residents use their golf cars or LSV's as modes of transportation, and have equipped them with non-traditional golf

- car tires, it has become necessary to establish a tire policy in order to protect the golf courses (see below).
- Spectators are permitted in golf cars, provided they observe all guidelines. A cart rental fee on the Championship Courses is required for both players and spectators.
- Utility Terrain Vehicle (UTV's) Golf boards, bicycles, trikes, and motorized bicycles are prohibited on the golf courses.

#### TIRE POLICY

Tires on golf cars to be used on any of The Villages fairways must meet the following requirements:

- The manufacturer of the tire must refer to the tire as a "golf course tire."
- 2. Tires must have a rounded vertical tread with a maximum depth of 1/4 inches.
- 3. Total tire width must be a minimum of 8 inches.
- 4. Tire pressure must not exceed 28 psi.
- Tires may change from year to year. We reserve the right to modify this policy without notice in accordance set by the tire industry.

Note: Golf cars that do not have the approved tires will not be allowed on any of the Championship Courses in The Villages. If a golfer only plays courses on the Executive Golf Trail, they will be allowed to use their golf cars, but will be restricted to paths only. All golfers with a Course Access Pass must have their tires on the approved list. Visit GolfTheVillages.com for the most updated approved list.

#### 90 DEGREE RULE

Please keep your cart in the rough for the majority of your round. Enter the fairway only to hit a shot and then return immediately to the rough.

#### SINGLE RIDER GOLF CAR

If a golfer needs greater access on and around the course, such as driving onto or near the greens and tees, a "single rider golf car" must be used. Each Championship Course has single rider golf cars available for use on the Championship or Executive Courses. We recommend if you intend to rent a solo rider golf car to reserve it in advance (by calling the applicable golf shop).

## **Golf Car/Club Rental**

Golf cars and clubs may be rented from any Country Club for use at an Executive Course.

Rental of the golf car is for golf course use only and must be returned to the Country Club upon completion of play. The daily trail fee will be applicable for guests and residents.

- Silver Lake and Hill Top: Rent at Orange Blossom Hills Country Club.
- De La Vista, El Diablo, and El Santiago: Rent at Tierra Del Sol Country Club.
- Chula Vista and Mira Mesa: Rent at Hacienda Hills Country Club.
- Saddlebrook and Hawkes Bay: Rent at Glenview Champions Country Club.
- Walnut Grove, Briarwood, Amberwood, and Oakleigh: Rent at Lopez Legacy Country Club.
- Churchill Greens, Belmont, and Pimlico: Rent at Palmer Legends Country Club.
- Bogart and Bacall: Rent at Mallory Hill Country Club.
- Heron, Pelican, Yankee Clipper, Southern Star, Bonita Pass, Redfish Run, and Tarpon Boil: Rent at Cane Garden Country Club.
- Turtle Mound, Sandhill, Roosevelt, and Truman: Rent at Havana Country Club.
- Palmetto, Sweetgum, and Mangrove: Rent at Evans Prairie Country Club.
- Escambia, Okeechobee, Sarasota, and Volusia: Rent at Belle Glade Country Club.
- Lowlands, Loblolly, Longleaf, Gray Fox, and Red Fox: Contact the Start Building, refer to page 44 and 45 for contact information.

## Safety on the Course

- Golf courses are restricted to golfing traffic only.
- Please refrain from riding, biking, fishing, walking or engaging in other recreational activities on the courses.
- Pets are not permitted on golf courses or practice facilities at any time.
- Please allow golfers ahead to move out of range before hitting a shot in their direction.
- Play is over at dusk.
   Dusk is defined as 30 minutes after sunset.

#### REMEMBER THE 1, 2, 3 APPROACH FOR ANY GOLF COURSE EMERGENCY

If you ever experience any health emergency on the golf course, please follow these 3 steps:

- Call 911 and give your exact location. (Example: Fox Run Hole #6 Green; Bonita Pass Hole #3 Tee Box)
- 2. **Notify golf staff** Call the golf shop or Executive starter building. (Phone number on the score card)
- Stay where you are. EMS will be coming to your exact location.

#### LIGHTNING SAFFTY

- Seek shelter immediately at the first sign of lightning.
- Courses do not close due to lightning, nor will our staff ask you to leave the course. Although we do recommend you leave the course if you witness lightning, if you choose to continue, please proceed at your own risk. Rain checks will be distributed if applicable.
- Covered golf cars do not provide appropriate safety protection from lightning.
- Do not seek shelter under trees and power lines.

#### BE AWARE:

The United States Golf Association (USGA) emphasizes the right of players to stop play if they think lightning threatens them, even though the committee or staff has not asked players to stop play.

## **Weather Delays**

#### **FROST DELAYS**

In the event of frost, the golf course will be closed until such time that play will not damage the grass as determined by the golf course superintendent.

#### **FOG DELAYS**

In the event of heavy fog, the golf course will be closed until the golf course team determines play can safely start from the first tee.

All tee times prior to opening time will be forfeited.

The golf course staff will make every effort to accommodate all players in an effort that will not cause later tee times to be affected.

This may not be possible in all instances.

If your tee time is cancelled and you are unable to be accommodated or forward started, you will not be assessed a reservation point.



## Course Access Pass (CAP) Policy

Course Access Pass cards will be issued only to those individuals who have a state certified disabled parking permit. A valid handicap placard, along with a driver's license and registration will need to be presented to the Golf Administration offices to obtain or renew a CAP Card. Expiration date of the handicap placard will be the expiration date on the CAP Card. CAP tags must be prominently displayed on your golf car while playing any of The Villages golf courses.

## CAP TAGS MAY BE OBTAINED IN ONE OF TWO WAYS:

- An "annual" CAP tag is available for purchase at any Country Club golf shop and at the Golf Administration office. These annual CAP tags are valid for the calendar year in which it was purchased or until the accompanying CAP card expires.
- 2. "Daily" CAP tags are available at both Country Club and Executive Golf Course starter buildings at no charge. These Daily use tags are only available to golfers holding a valid CAP card. The starter will hold the CAP card until the CAP tag is returned following the completion of the round.

#### USE OF COURSE ACCESS PASS GUIDELINES

- · Applies only to the individual(s) with the CAP card.
- Parking of golf cars on the slopes/surrounds of any green is prohibited.
- Golf cars must be kept a minimum of 10 yards from Greens.
- Do not park in front of Greens.
- · Avoid areas between the green and bunkers.
- When conditions warrant and the course has been designated Cart Path Only, ALL golfers including those with CAP cards must adhere to the cart path only restrictions.

## **Guest Play**

As active residents of The Villages you will undoubtedly have guests visit you from time to time. We want you to be well informed of the guidelines for you and your guest to get your round off to a good start!

- Guests whose home address is outside of Lake, Sumter, and Marion counties are eligible to use select amenity-supported recreation facilities; which includes the Executive Golf Courses.
   Fees will apply.
- A Guest ID Card is required for guests 1 year of age or older. Guest passes can be obtained at your service locations or the District Customer Service Office. For more information with these locations, visit DistrictGov.org.
- Be sure to tell your guest to always carry their valid photo ID along with their Guest ID Card.
- If your child or grandchild resides in Lake, Marion, or Sumter County, you may obtain an "In Area" Guest ID Card for them at your service locations or the District Customer Service Office. Residents must accompany these child(ren) or grandchild(ren) to all recreation centers and the executive golf courses.
- Children under the age of 10 wishing to play golf must see one of the team professionals at a Championship Course for a proficiency approval before playing.
- · Spectators under the age of 10 are not permitted.

#### CHAMPIONSHIP COURSES

- Children 16 and older are allowed to play unaccompanied provided they have the appropriate guest pass.
- If your guest does not qualify for a guest pass for The Villages they will pay the non-resident greens fee.

#### **EXECUTIVE AND PITCH & PUTT COURSES**

 Guests under the age of 19 must be accompanied by a resident of The Villages or a guest of The Villages, 19 or over, with a valid guest and photo ID.



## **Practice Facilities**

#### **DRIVING RANGES**

#### **Palmer Legends**

352-753-5300

Monday-Friday: Dawn to Dusk

Saturday: Dawn to 4pm Sunday: 8am to Dusk

#### Lopez Legacy (Aqua Range):

352-753-1450

Monday-Tuesday: Dawn to Dusk

Wednesday: Dawn to 4pm Thursday: 8am to Dusk

Friday-Sunday: Dawn to Dusk

#### Glenview Champions

352-753-3345

Monday: 8am to Dusk

Tuesday - Saturday: Dawn to Dusk

Sunday: Dawn to 4pm

#### Sarasota Golf Practice Center (Aqua Range):

352-750-8320

Monday: 7am to Dusk Tuesday: 7am to 5pm Wednesday: 9am to Dusk

Thursday - Sunday: 7am to Dusk

Times and hours are subject to change without notice. For mat schedules, visit GolfTheVillages.com.

Ball machine tokens may be purchased at any of these shops. Additionally, we offer a pre-paid range program in the form of our E-Range Card system. Not only is there a cost savings, but it offers the convenience of not having to buy a

token each time. Tokens are unavailable after the golf shops close, so if you are considering practicing in the evening hours, you may consider an E-Range Card as an option.

Rented range balls are for that day's use only.

#### HITTING NETS

All Country Club facilities without a driving range feature hitting nets for warm-up. To be courteous to other players, we ask you to please limit your warm-up to 20 balls or less.

#### **PUTTING GREENS**

Practice putting greens are available at all country clubs and most executive courses. Golf shots (chip shots) knee high or lower are allowed as long as they do not cause damage to the green or are potentially causing harm to others. Some courses have two greens; one designated for putting and one designated for pitching. Please follow the appropriate signage.

#### **BUNKERS**

Practice bunkers are available at:

- Glenview Champions
- · Lopez Legacy
- Palmer Legends
- Sarasota

There may be times the bunkers are reserved for instruction.

**REMINDER:** The dress code also applies to the practice facilities (see page 11).



## Championship Golf & Country Clubs



#### BELLE GLADE COUNTRY CLUB

Belle Glade Country Club features a fabulous 27-hole layout, short game area, golf shop, and restaurant. The Tequesta nine not only begins

with a picturesque par 5 wrapping around water, but it also features The Villages' only island green, our own version of the fabled TPC Sawgrass island green. The Seminole nine features elevated views found in few places in Florida, and the Calusa nine takes you back to the old Florida style golf around a nature preserve that's beautiful and breathtaking.



#### **BONIFAY COUNTRY CLUB**

Bonifay is home to Destin, Fort Walton and Pensacola courses. With 6 sets of tees ranging from 4,763 to 7,090 yards, golfers of

every skill level will be challenged by the rolling terrain and changes in elevation. With so many holes that could be its "signature" hole, one of the most memorable will be #5 of Destin. This par 3 stretches from 207 to 95 yards in which almost all of it is carry over water. With water in the front, and bunkers guarding the back of the green, this hole will challenge even the best players.



#### CANE GARDEN COUNTRY CLUB

One of Florida's most naturally beautiful courses where the pursuit of "birdies" is equal to the time one might spend "bird" watching.

The course plays around a 140-acre eagle preserve. Be sure to also look out for the Southeast American Kestrel, a Falcon species, and Burrowing Owls. The 27-hole course features a clubhouse with a tropical atmosphere and a view of Lake

Miona. With teeing positions from 4,980 to 7,000 yards, every golfer should find a home in the natural settings of Cane Garden.



#### **EVANS PRAIRIE COUNTRY CLUB**

Evans Prairie offers dramatic views as it winds around the Evans Prairie preserve. This 27-hole championship course, with 6 sets of tees ranging

from 3,888 to 7,025, is sure to give golfers of every skill level a challenging day on the course. Players will find that there are many holes where "target golf" comes into play. The 8th hole of Killdeer is just one of those holes. This par 5 is set against the east side of Evans Prairie and has a beautiful view of the clubhouse.



## GLENVIEW CHAMPIONS COUNTRY CLUB

At Glenview Champions, changes in elevation challenge players with uphill, downhill and sidehill lies

placing a premium on shot placement and putting skill. The par 3's are some of the most challenging in Central Florida. 6 sets of tees make this course playable for all skill levels. Facilities include golf shop, driving range, chipping and putting greens, and country club restaurant.



#### HACIENDA HILLS GOLF CLUB

This 27-hole course is a great test for all skill levels. Though bunkers come into play on every hole and water on eight holes, there are very few forced

carries. Hole 1 on The Lakes and The Oaks share one large green and are mirror image par 5's with a lake between the fairways.



#### HAVANA COUNTRY CLUB

The Havana Country Club is a 27-hole course boasting some of the best finishing holes in The Villages. Changes in elevation

and rolling fairways are the standard and will provide challenges for all players. The generous landing areas and the well protected greens place a premium on your approach shots. 6 sets of tees allow for a challenging but enjoyable experience for all levels of golfers. Facilities include a golf shop, putting green, and hitting net to loosen up.



#### MALLORY HILL COUNTRY CLUB

The Mallory Hill Clubhouse overlooks 18 of the 27 holes from one of the high points in Sumter County. The historic area of tee

box #7 on The Caroline is The Villages own version of the fabled "Amen Corner." Water hazards make precise shot placement a must. The Amelia boasts dramatic views from its third tee which rests some 60-70 feet above the green! With tee boxes stretching from 5000 to 7000 yards, golfers of all abilities will be making memories.



#### LOPEZ LEGACY COUNTRY CLUB

The Lopez Legacy Country Club was designed by Hall of Fame golfer Nancy Lopez. The facility features 27 holes of golf, each nine being named

after Nancy's daughters, Ashley (Meadows), Erinn (Glenn) and Torri (Pines). Amenities include a golf shop, an aqua driving range, putting green, a short game practice area, country club dining facilities, pool and tennis courts.



## ORANGE BLOSSOM HILLS COUNTRY CLUB

This 18-hole, par 72 course plays the shortest of the championship courses. Water comes into play

on 3 holes, and 16 holes have bunkers. There is only one forced carry over water. Holes 6, 11, 12 and 13 weave through a stand of large oak trees. Facilities include a golf shop, putting and chipping greens, a hitting net for warming up, restaurant, pool, tiki bar and hot tub.



#### PALMER LEGENDS COUNTRY CLUB

Palmer Legends was designed to complement the already dramatic vistas throughout the golf course. Features include many

water hazards, demanding bunkers and rolling terrain. Palmer Legends consists of 27 holes, each nine providing its own set of challenges. The course stretches to a total of 7,180 yards—a challenge for even the most skilled golfer. However, there are five sets of tees allowing for an enjoyable experience for all levels of golfers. Facilities include a driving range, putting and chipping greens, golf shop, restaurant and our one-of-a-kind natural grass putting course. The Villages Golf Academy's state-of-the-art headquarters is located on site, providing first-class instruction to all levels of golfers.

#### SOUTHERN OAKS GOLF CLUB



Designed by The Villages long time course architect Kenny Ezell, Southern Oaks Golf Club is unique with three par 3's, three par 4's, and

three par 5's on each of the 9's. Each of the par 3's, 4's, and 5's play in different directions, giving you a unique and fun experience on each and every hole. Five sets of tees ranging from 6500 yards from the Gold tees down to 4000 yards from our Friendly Tee's offer an exceptional, playable golf course no matter the ability level.

#### TIERRA DEL SOL COUNTRY CLUB

One of the most challenging 18 holes in The Villages, this course plays to over 6800 yards. The front 9 is long and well-bunkered with very

few trees. The back 9 was designed to preserve the natural beauty and wildlife of the nature preserves that come into play on eight holes. Four sets of tees make this course playable and enjoyable for all skill levels. Facilities include chipping and putting greens, pro shop, restaurant, tennis courts and a hitting net for warming up.



Executive Golf Courses in The Villages are 9 holes, consisting primarily of par 3's with the occasional par 4.

Each course has something to offer to all levels of golfers. With 3 sets of tees, they will challenge even the most experienced golfer, but the forward tees will provide a friendly experience for the recreational golfer as well as the beginning golfer.

For more information visit:

GolfTheVillages.com/Executive-Golf

## Men's & Ladies' Days

#### MEET NEW GOLF FRIENDS

Residents of The Villages community, over the age of 45, all skill levels are welcome to join the fun. A cash entry is paid at the time of play.

#### **ABOUT**

The format of play for Men's and Ladies Days is a select-shot golf scramble, with teams randomly paired each week. Pairings and starting times for the following week may be viewed on Fridays at GolfTheVillages.com and at the starter building of the requested course.

Prizes are awarded in the form of golf shop credit redeemable at any of The Villages Championship Golf Shops. The number of prizes will be determined by the number of teams, and may vary from week to week.

## The Villages Golf Academy

The team at The Villages Golf Academy welcomes the opportunity to develop lifelong relationships with our golfing residents.

We designed our golf instructional programs to help golfers find a simple, fun, and affordable way to improve their golf skills and overall enjoyment of the game.

We believe golf is a game that can be a positive part of any resident's life. Our goal is to become more than just your instructor, but your coach as well. We offer a unique and comprehensive instructional program that addresses the needs and goals of every golfer from the beginner to the most advanced player.

Our PGA and LPGA certified instructors are dedicated and take the time to build programs that focus on our golfers' individual needs and desires. Your personalized program includes private lessons, golf schools, and private groups. The programs are simple, fun, effective and on four key elements of performance:

- 1. Basic Swing Mechanics
- 2. Advanced Swing Mechanics
- 3. Course Management Skills
- 4. Properly Fitted Golf Equipment

For more information call: (352) 259-8121 or (352) 259-2077



Where Dreams of Better Golf Can Come True!  $^{\mathsf{TM}}$ 

## **Instruction Programs**

We offer a variety of group and individual programs suitable for players of all skill levels which can be customized to suit your golf needs. Two of our most popular multi-day programs are designed for new and returning golfers. Both are conducted in a fun and relaxed atmosphere with fellow residents of similar ability.

#### **NEW TO GOLF SCHOOL**

Students learn the basics of putting, short shots around the green, full swing with an iron and wood, plus gain a basic understanding of equipment, rules and etiquette. The 7½ hours of instruction includes a 6:1 instructor-to-student ratio. Following the instruction week, there will be a 2-hour on-course introduction of the check-in procedures and course management.

#### REFRESHER GOLF SCHOOL

This program is an excellent choice for those players returning to the game. Students will enhance their understanding of putting, chipping, pitching, full swing and includes an on-course assessment with the instructor. The 4 ½ hours of instruction includes a 6:1 instructor to student ratio as well as a refresher golf school manual for easy reference.

## STATE-OF-THE-ART TEACHING AND CLUB FITTING TECHNOLOGY

The Villages Golf Academy is proud to provide the finest technology available. In addition to cutting-edge launch monitors, we use video-capture software and high-speed cameras enabling instructors to recommend swing changes. For more information on all we offer, visit GolfTheVillages.com.

Take a private lesson in one of the Golf Academy's indoor, climate-controlled teaching bays — designed to accommodate all weather conditions.

## The Golf Academy Locations





1625 Palmer Way The Villages, FL 32162 352-259-8121





133 Moyer Loop The Villages, FL 32163 352-259-2077





17145 Buena Vista Blvd The Villages, FL 32162 352-753-1450

## Tee Time System Terminology

REQUEST: A request for a tee time is made 4-7 days in advance of the day you wish to play. After the tee times are assigned, between midnight and 1:00AM three days prior, you must check back with the system to see if your request was assigned a tee time. There is no guarantee a request will be assigned a reservation.

RESERVATION: This is a confirmed tee time. Reservations are obtained from making a request in the system or from obtaining an open tee time. Time over course/course over time: This is a feature of the system that tells the system how to look for a tee time for your group when you've made a request, based on your preference. According to your selection, you are telling the system that either the course you play is most important to you, or the time is most important. For example, if you request a tee time on five courses between 7:00 and 9:00 with 8:00 being your preferred time, and you choose "course over time," it will begin searching all tee times on the course you select first before moving on to the next course. In the same scenario if you selected "time over course," the system would search for an 8:00 tee time at each of the five courses and begin working its way outwards from 8:00 until it locates a tee time within your time window.

TIME WINDOW: The time frame in which you tell the system you'd like to play. For example; you may select 7:28 as the earliest time you'd like to play and 9:28 as the latest time. This would give you a time window of 2 hours from 7:28-9:28. The larger the window the more tee times the system will look at for available tee times.

PREFERRED TIME: In addition to the time window, the system allows you to select the preferred time you wish to play. If the system

cannot accommodate your preferred time, it will begin working its way outward from that tee time. If your time window is from 7:28-9:28, with a preferred time of 9:00, the system will start looking at the time before and the time after 9:00 and work its way outwards until it reaches the earliest and latest times in your window. Open tee time: Tee times that have not been reserved when tee times were assigned by the system. These tee times are available to all residents to claim via the reservation option of the tee time system. Placement points and reservation points have no bearing on obtaining open tee times.

GROUPS: Two or more foursomes. The system can accept up to 8 foursomes in a group (32 players). GROUP DAYS: Days in which tee times are assigned on the Championship Courses to group of 8-32 players before individual foursomes.

WAVE: The method we use to schedule available tee times on the Championship Golf Courses the vast majority of the time. Waves refer to the time tee times are available. The "morning wave" begins at 7:28 and ends at 9:28. The "afternoon wave" begins at 11:56 and ends at 1:56. There are no tee times between the waves or after the "afternoon wave." Therefore, if you request a tee time between 9:30 and 11:50, you'll never receive a tee time. Waves are sometimes referred to as "double tee starts" or "cross-overs" at other golf courses outside The Villages.

STRAIGHT TIMES: This method of starting times is what is used on the Executive Golf Courses and on the 18 hole Championship Courses. This is simply tee times that start early in the morning and run consecutively the entire day until around 90 minutes before dusk on the Executive Courses.

SHOTGUN: A method where all players start at once on various holes throughout the course. This is used sparingly and primarily for tournaments.

## Schedule for Requesting Tee Times

- A request can be made up to seven (7) days in advance. The following is a schedule for making a request based on the day you want to play.
- To play Sunday: You may request from the prior Sunday until midnight Wednesday.
- To play Monday: You may request from the prior Monday until midnight Thursday.
- To play Tuesday: You may request from the prior Tuesday until midnight Friday.
- To play Wednesday: You may request from the prior Wednesday until midnight Saturday
- To play Thursday: You may request from the prior Thursday until midnight Sunday.
- To play Friday: You may request from the prior Friday until midnight Monday.
- To play Saturday: You may request from the prior Saturday until midnight Tuesday.

## Schedule for Confirming a Reservation

(USE OPTION 4 ON PAGE 37)

- Sunday: After 1:00AM on Thursday
- Monday: After 1:00AM on Friday
- *Tuesday:* After 1:00AM on Saturday
- Wednesday: After 1:00AM on Sunday
- Thursday: After 1:00AM on Monday
- Friday: After 1:00AM on Tuesday
- Saturday: After 1:00AM on Wednesday



## System Options

TELEPHONE ACCESS: 352-753-GOLF (4653)

#### OPTIONS

- To Make a Request 1.
- 2. To Verify, Change or Cancel a Request
- 3. To Reserve an UnusedTee Time
- To Confirm, Change or Cancel a Tee 4 Time Reservation
- For Championship Men's and Ladies 6. Day Registration
- 7. For Executive Men's and Ladies Day Registration
- 8. For System Information and Help
- 9. To Change Personalized Settings

#### 1. HOW TO REQUEST A TEE TIME

This option will allow you to request a tee time from 4 to 7 days in advance.

To be assigned a tee time reservation by the system you must first make a request as follows:

- Dial 352-753-GOLF (4653). 1.
- 2. Enter your Villages ID number (the system will ask you to confirm).
- 3. Enter your Personal Identification Number (PIN).
- Enter 1 for golf options. 4.
- 5. Enter 1 to make a tee time request.
- 6. Enter 1 for yes if you are one of the golfers. Enter 2 for no if you will not be golfing.
- Enter the number of the day you wish to play: 7.
  - 1 Sunday 2 - Monday
- 5 Thursday
- 3 Tuesday
- 6 Friday
- 7 Saturday
- 4 Wednesday
- 8. Enter the total number of golfers in your group. This number must be 2 digits (example: enter 03 for 3 golfers). When requesting consecutive tee times you will need to enter the total number of golfers in your groups (example: enter 13 for 13 golfers). If this number is not divisible by four, the system will take you to step 8A.
- 8A. Enter the number of golfers in group one. When entering the number of golfers in each group, this number is a single digit number.
- 9. Enter your Villages ID number for each golfer in your group or enter \*\* to indicate a guest.
- 9A. If you entered a guest, the system will ask you to enter the 6-digit Villages ID of the host.

- Enter the time of day you wish to play.
   This entry requires 4 digits. Enter 2 digits for the hour followed by 2 digits for the minutes. For example, if the time you wish to play is 8:00, then you will enter 0800.
- 11. Enter the earliest time of day you wish to play. Enter 2 digits for the hour followed by 2 digits for the minutes.
- 12. Enter the latest time of day you wish to play. Enter 2 digits for the hour followed by 2 digits for the minutes.

To increase your chances of receiving a reservation we suggest a minumum of a 6-hour window between your earliest and latest times.

- 13. Enter 1 to select a Championship Course. Enter 2 to select an Executive Course.
- 14. Enter 1 to select all courses.

Enter 2 to select any course north of Country Road 466.

Enter 3 to select any course south of Country Road 466.

Enter 4 to select an individual course (unlimited valid course selection).

If option 4 was selected, go to step 14A.

- 14A. Enter the course number you wish to play; enter 1 to select another course or enter 2 to continue.
- 15. Enter 1 for a time over course preference; enter 2 for a course over time prefernce.

  If time is more important to you choose option 1. If the course is more important to you choose option 2.
- 16. Enter 1 to verify request or enter 2 to continue. When selecting option 1 the system will verify your request. If option 2 was slected, the sytem will not verify your reqest and will take you to the next step.
- 17. Enter 1 to accept your request or enter 2 to discard. If 1 was selected, please write down your request number.

Stay on the line, after a short pause you will hear an option to hear the request number again.

# 2. HOW TO VERIFY, CHANGE OR CANCEL A REQUEST

This option is only used for requests. To confirm a reservation, use option 4.

- 1. Dial 352-753-GOLF (4653).
- Enter your Villages ID number.
- 3. Enter your Personal Identification Number (PIN).
- 4. Enter 1 for golf options.
- 5. Enter 2 to verify, change or cancel a request.

- 6. Enter your request number.
- 7. Enter 1 to verify.

Enter 2 to continue.

If you selected 1 your request information will be repeated back to you. The Villages ID numbers will not be included.

- 8. Enter 1 to change the request.
  - Enter 2 to cancel the request.

Enter \*1 to return to the main menu.

- 9. If 1 was selected, enter 1 to hear golfers. Enter 2 to continue.
- 10. Enter 1 to add players (unless all groups are full). Enter 2 to cancel individual players.

Enter 3 to change time requested.

Enter 4 to change course requested.

Enter \*1 to return to the main menu.

- If 1 was selected, and there are multiple groups, enter the group number to be added to.
- If 2 was selected, enter the Villages ID number or \*\* to indicate a guest.
- If 3 was selected, enter the time you wish to play, the earliest time you wish to play and the latest time you wish to play.

These times must be entered as 4 digits.

- If 4 was selected, the previously selected courses will delete and you will be prompted to enter all of your course selections to include any changes.
- 11. If 2 was selected, enter 1 to confirm cancellation of this request.

Enter 2 to continue without cancelling the request.

#### 3. TO RESERVE AN OPEN TEE TIME

This option will allow you to reserve an unused tee time within 3 days of desired play.

- 1. Dial 352-753-GOLF (4653).
- 2. Enter your Villages ID number.
- 3. Enter your Personal Identification Number (PIN).
- 4. Enter 1 for golf options.
- 5. Enter 3 to reserve an unused tee time.
- Enter the day you wish to play.
   1 digit entry. System will read out days available for reservations.
- Enter 1 to select a Championship Course.
   Enter 2 to select an Executive Course.
- Enter 1 to select all courses.
   Enter 2 to select any course north of Country Road 466.
   Enter 3 to select any course south of Country

Road 466.

Enter 4 to select an individual course.

Unlimited valid course selection.

- Enter the course number you wish to play; enter 1
  to select another course or enter 2 to continue.
  The system will allow you to select as many courses as you wish that
  are available.
- 10. Enter the number of golfers in your group. 2 digit entry.
- 11. Enter the time you wish to play.
  4 digit entry.
- 12. Enter the earliest time you wish to play.

  4 digit entry.
- 13. Enter the latest time you wish to play.

  4 digit entry.


If there is more than one reservation available, you will have to listen to all choices before making a selection.

Enter 1 to hear selections again.

Enter 2 to continue.

Enter 3 to start a new search.

- 24. The system will now prompt you to make your selection by entering 1 to accept or 2 to continue to the next selection. Once a selection is made, the system will take you to step 15.
- 15. Enter the Villages ID numbers for the players in your group.
- System will confirm your tee time reservation and assign a reservation number.



#### 4. TO CONFIRM, CHANGE OR CANCEL A TEE TIME RESERVATION

- 1. Dial 352-753-GOLF (4653).
- 2. Enter your Villages ID number.
- 3. Enter your Personal Identification Number (PIN).
- 4. Enter 1 for golf options.
- Enter 4 to confirm, change, or cancel a reservation. Once you get this far you will be prompted to:
  - Press 1 to confirm a reservation.

The system will repeat all assigned reservations for each day. You will be notified if your request was not accommodated.

• Press 2 to change a reservation.

You must have a reservation number.

When using this option, once you enter your reservation number, you will be asked to press:

- To add golfers (if the slot is still available).
- 2 To cancel individual players.
- 3 To replace golfers.
- 4 To hear players.
- \*1 To return to the main menu.
- Press 3 to cancel an entire reservation. Enter your reservation number, the system will confirm cancellation of your reservation.

## 6. FOR CHAMPIONSHIP COURSE MEN'S AND LADIES' DAY

For residents and season residents over the age of 45: Golfers must have a Villages GHIN Handicap and a golf enhancement to register on a Championship Course.

- 1. Dial 352-753-GOLF (4653).
- 2. Enter your Villages ID number.
- 3. Enter your Personal Identification Number (PIN).
- 4. Enter 1 for golf options.
- Enter 6 for Championship Course Men's or Ladies' Day Registration.
- Enter 1 for Men's Day.
- 7. Enter 2 for Ladies' Day.
- 8. Courses available for tournament play may be selected by the course number. If there are multiple tournaments for selected courses, you will be prompted to select one. After making your selection, the system will confirm your registration by stating the date and time of the tournament along with a registration number. The system

will also give you the date pairings that will be available at the golf courses.

## 7. FOR EXECUTIVE COURSE MEN'S AND LADIES' DAY

For residents and season residents over the age of 45:

- 1. Dial 352-753-GOLF (4653).
- 2. Enter your Villages ID number.
- 3. Enter your Personal Identification Number (PIN).
- 4. Enter 1 for golf options.
- Enter 7 for Executive Course Men's or Ladies' Day Registration.
- 6. Enter 1 for Men's Day.
- 7. Enter 2 for Ladies' Day.
- 8. Enter 3 for Super Seniors Day. You must be 70 years or up to register.
- 9. Courses available for tournament play may be selected by the course number. If there are multiple tournaments for the selected course, you will be prompted to select one. After making your selection the system will confirm your registration by stating the date of the tournament and the registration number. The system will also give you the date pairings that will be available at the golf course.

#### 8. FOR SYSTEM HELP AND INFORMATION

This option will provide information about system functions that can make your use of the system more productive.

#### 9. TO CHANGE PERSONALIZED SETTINGS

- 1. Dial 352-753-GOLF (4653).
- 2. Enter your Villages ID number.
- 3. Enter your Personal Identification Number (PIN).
- 4. Enter 1 for golf options.
- 5. Enter 9 to change personalized settings.
- Please enter your current PIN number.
   Enter 1 to change your PIN number.
   Enter 2 to hear your membership information.
   Enter \*1 to return to the main menu.
   Enter \*9 to disconnect immediatly.

## **Telephone Numbers**

### **COUNTRY CLUB COURSES**

Belle Glade	(352) 674-2700
Bonifay	(352) 753-1776
Cane Garden	(352) 751-7029
Evans Prairie	(352) 205-8910
Glenview Champions	(352) 753-3345
Golf and Tennis Administration	(352) 750-4558
Hacienda Hills	(352) 753-5155
Havana	(352) 750-8085
Lopez Legacy	(352) 753-1450
Mallory Hill	(352) 753-3730
Orange Blossom Hills	(352) 753-5200
Palmer Legends	(352) 753-5300
Tierra Del Sol	(352) 750-4600
Southern Oaks	(352) 753-6740

COUNTRY CLUB COURSES		
NORTH OF 466	SOUTH OF 466	
Glenview Champions	Belle Glade	
Hacienda Hills	Bonifay	
Lopez Legacy	Cane Garden	
Orange Blossom Hills	Evans Prairie	
Tierra Del Sol	Havana	
	Mallory Hill	
	Palmer Legends	
	Southern Oaks	



### Tee Time System Course Numbers

010	Orange Blossom Hills	032	Mallory Hill*
011	Tierra Del Sol	033	Mallory Hill – Caroline
012	Hacienda Hills - <i>Lak</i> es	034	Mallory Hill – <i>Virginia</i>
013	Hacienda Hills - <i>Oak</i> s	035	Mallory Hill <i>– Amelia</i>
014	Hacienda Hills - Palms	036	Havana*
015	Glenview Champions - Fox Run	037	Havana – <i>Kenya</i>
016	Glenview Champions - Stirrup Cup	038	Havana – Hemingway
017	Glenview Champions - Talley Ho	039	Havana <i>- Kilimanjaro</i>
018	Hacienda Hills*	040	Bonifay*
019	Glenview Champions*	041	Bonifay – Destin
020	Lopez Legacy*	042	Bonifay – Fort Walton
021	Lopez Legacy - Ashley Meadows	043	Bonifay - Pensacola
022	Lopez Legacy - Torri Pines	044	Evans Prairie*
023	Lopez Legacy – Erinn Glenn	045	Evans Prairie – <i>Killdeer</i>
024	Palmer Legends*	046	Evans Prairie – Osprey
025	Palmer Legends – Cherry Hill	047	Evans Prairie – <i>Egret</i>
026	Palmer Legends - Laurel Valley	087	Belle Glade*
027	Palmer Legends - Riley Grove	088	Belle Glade – Tequesta
028	Cane Garden*	089	Belle Glade – Seminole
029	Cane Garden – Hibiscus	090	Belle Glade – Calusa
030	Cane Garden - Jacaranda	094	Southern Oaks*
031	Cane Garden – Allamanda		




### **Executive Golf Trail**

Amberwood	(352) 750-0423
Bacall	(352) 430-3431
Belmont	(352) 750-2019
Bogart	(352) 430-3431
Bonita Pass	(352) 750-8029
Briarwood	(352) 259-2967
Chula Vista	(352) 753-4170
Churchill Greens	(352) 750-2019
De La Vista	(352) 753-0977
El Diablo	(352) 750-6670
El Santiago	(352) 750-6670
Escambia	(352) 674-2707
Gray Fox	(352) 205-8902
Hawkes Bay	(352) 753-8043
Heron	(352) 205-7427
Hill Top	(352) 753-8276
Loblolly	(352) 259-6452
Longleaf	(352) 259-6451
Lowlands	(352) 751-7786
Mangrove	(352) 751-2335
Marsh View Pitch & Putt	(352) 751-7788
Mickylee Pitch & Putt	(352) 751-7782

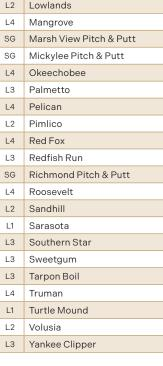


Mira Mesa	(352) 753-0436
Oakleigh	(352) 750-0423
Okeechobee	(352) 674-2707
Palmetto	(352) 205-8911
Pelican	
Pimlico	(352) 750-2019
Redfish Run	(352) 750-6730
Red Fox	(352) 205-8902
Richmond Pitch & Putt	(352) 751-7781
Roosevelt	(352) 750-2374
Saddlebrook	(352) 753-8201
Sarasota	(352) 674-2706
Sandhill	(352) 259-2128
Silver Lake	(352) 753-5151
Southern Star	(352) 259-3018
Sweetgum	(352) 751-2335
Tarpon Boil	(352) 750-6730
Truman	(352) 750-2374
Turtle Mound	(352) 750-6907
Volusia	(352) 674-2710
Walnut Grove	(352) 259-2967
Yankee Clipper	(352) 259-3018



EXECUTIVE COURSES				
	NORTH OF 466		SOUTH OF 466	
L4	Amberwood	L3	3 Bacall	
L3	Briarwood	L4	4 Belmont	
L1	Chula Vista	L2	2 Bogart	
L2	De La Vista	L3	Bonita Pass	
L3	El Diablo	L3	3 Churchill Greens	
L1	El Santiago	L3	3 Escambia	
L2	Hawkes Bay	L4	4 Gray Fox	
L2	Hill Top	L3	3 Heron	
L3	Mira Mesa	L3	3 Loblolly	
L3	Oakleigh	L3	3 Longleaf	
L2	Saddlebrook	L2	2 Lowlands	
L2	Silver Lake	L4	4 Mangrove	
L3	Walnut Grove	SG	G Marsh View Pitch & Putt	
		SG	G Mickylee Pitch & Putt	
		L4	4 Okeechobee	
	00110050475	L3	3 Palmetto	
	COURSE RATE LEVEL KEY	L4	4 Pelican	
	LEVEL KET	L2	2 Pimlico	
	L1	L4	4 Red Fox	
	Course Rate Level 1	L3	Redfish Run	
	L2 Course Rate Level 2	SG	G Richmond Pitch & Putt	
		L4	4 Roosevelt	
	L3 Course Rate Level 3	L2	2 Sandhill	
			4 0	







## Tee Time System Course Numbers

048	Gray Fox	070	Sandhill
049	Red Fox	071	Turtle Mound
050	Silver Lake	072	Truman
051	Hill Top	073	Roosevelt
052	Chula Vista	074	Yankee Clipper
053	Mira Mesa	075	Southern Star
054	De La Vista	076	Bonita Pass
055	El Diablo	077	Redfish Run
056	El Santiago	078	Tarpon Boil
057	Saddlebrook	079	Palmetto
058	Hawkes Bay	080	Sweetgum
059	Walnut Grove	081	Mangrove
060	Briarwood	082	Volusia
061	Amberwood	083	Sarasota
062	Oakleigh	084	Escambia
063	Pimlico	085	Okeechobee
064	Churchill Greens	086	Loblolly
065	Belmont	091	Longleaf
066	Heron	092	Marsh View Pitch & Putt
067	Pelican	093	Lowlands
068	Bogart	101	Richmond Pitch & Putt
069	Bacall	102	Mickylee Pitch & Putt



